Name:	_ Date:	Hour:

CLADOGRAM ANALYSIS

What is a cladogram? It is a diagram that depicts evolutionary relationships among groups. It is based on **PHYLOGENY**, which is the study of evolutionary relationships. Sometimes a cladogram is called a phylogenetic tree (though technically, there are minor differences between the two).

In the past, biologists would group organisms based solely on their physical appearance. Today, with the advances in genetics and biochemistry, biologists can look more closely at individuals to discover their pattern of evolution, and group them accordingly - this strategy is called **EVOLUTIONARY CLASSIFICATION**

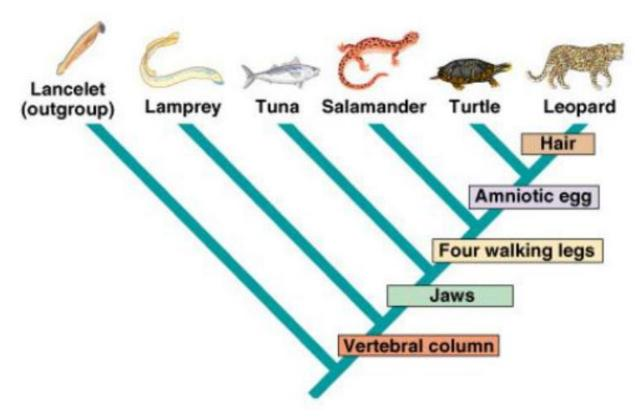
CLADISTICS is form of analysis that looks at features of organisms that are considered "innovations", or newer features that serve some kind of purpose. (Think about what the word "innovation" means in regular language.) These characteristics appear in later organisms but not earlier ones and are called **DERIVED CHARACTERS**.

Fill out the following character matrix. Mark an "X" if an organism has the trait.

	Cells	Legs	Antenna	Wings	2 sets of wings
Worm					
Spider					
Carpenter Ant					
House fly					
Dragonfly					

In the box below, create a cladogram based off your matrix.

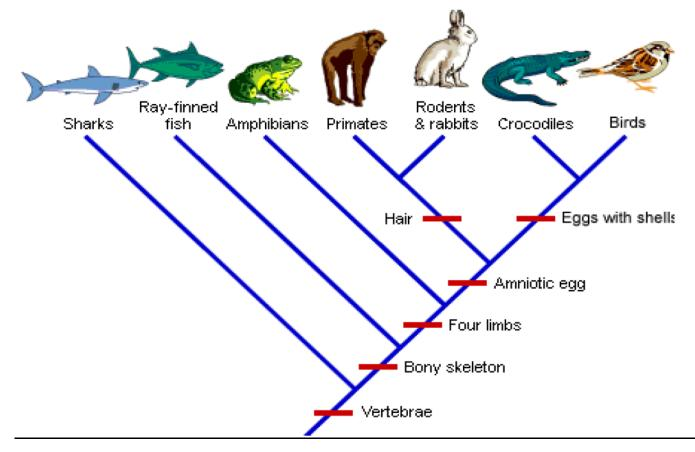
- 1. According to your cladogram, which two species are more closely related: worms and spiders or worms and ants? <u>How do you know?</u>
- 2. According to your cladogram, what species are dragonflies most closely related to? <u>How</u> <u>do you know?</u>
- **3.** In a different colored writing utensil, add a June Bug to your cladogram based on its characteristics.



Use the following cladogram to answer the questions below.

- 4. What trait separates lampreys from tuna on this cladogram?
- 5. What separates a salamander from a turtle?
- 6. Which organism is most related to the leopard?
- 7. Which organism's DNA will differ the most from the leopard? Why?

Use the following cladogram to answer the questions below.



- 8. What separates rabbits/primate from the crocodiles on this cladogram?
- 9. Which organism is most related to the rodents and rabbits on this cladogram?

10. What 5 traits do the bird and its closest relative share?

- a.
- b.
- c.
- d.
- e.

11. Which organism will have DNA most similar to the bird? Why?

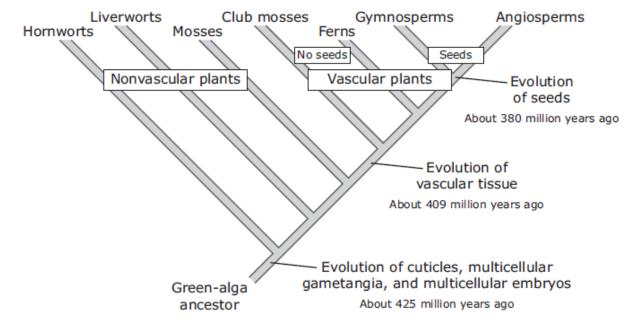
12. Which organism's DNA will differ the most from the bird? Why?

Examine the cladogram below. Each letter represents a derived characteristic. Match the letter to its characteristic.

	D E C C Verdelageneration	G	C C C C C C C C C C C C C C C C C C C
13	Wings	17	_ Cerci (back appendages)
14	6 legs	18	_ Crushing mouthparts
15	Segmented Body	19	Legs
16	Double set of wings	20	_Curly Antennae

Circle the correct answer for the cladogram question below.

The cladogram shows the evolution of land plants as indicated by fossil records.



21. Which discovery would challenge the validity of this cladogram?

- A. A large aquatic vascular plant about 200 million years old
- B. A species of algae that has existed for less than one million years
- C. A moss species that has existed for less than 380 million years
- D. A fossil of a fern more than 425 million years old

Biologically, one could use anatomical features, behavior, or molecular similarities and differences in constructing a cladogram. Molecularly, one could look at the number of mutations in a common strand of DNA. Another way would be to compare strings of amino acids and note differences in the order of the amino acids.

Cytochrome c is a protein located in the mitochondria of cells involved with cellular respiration. Below is a table showing the amino acid sequences for cytochrome c in several organisms.

Organism	Biochemical Data
Amoeba	Amino Acid Sequence: ISO-SER-ASP-GLN-PHE-ILE-LEU-GLN-SER-ARG-LEU-LEU-HIS
	DNA Sequence: ATTAGCGACCAGTTTATCCTACAATCCCGTCTACTTCAT
Kangaroo	Amino Acid Sequence: LEU-ISO-PRO-PRO-PHE-ILE-LEU-LEU-SER-HIS-LEU-LEU-SER
-	DNA Sequence: CTAATCCCCCCGTTTATCCTACTTTCCCATCTACTAAGT
Earthworm	Amino Acid Sequence: LEU-ISO-ASP-PRO-PHE-ILE-LEU-HIS-SER-ARG-LEU-LEU-ARG
	DNA Sequence: CTTATCGACCCGTTTATCCTACATTCCCGTCTACCTTCGT
Cat	Amino Acid Sequence: LEU-ISO-PRO-PRO-PHE-ILE-LEU-LEU-SER-HIS-LEU-LEU-SER
	DNA Sequence: TTAATCCCCCCGTTTATCCTACTTTCCCATCTACTAAGT
Shark	Amino Acid Sequence: LEU-ISO-PRO-PRO-PHE-ILE-LEU-LEU-SER-ARG-LEU-LEU-ARG
	DNA Sequence: CTTATCCCCCCGTTTATCCTACTTTCCCGTCTACTTCGT
Dolphin	Amino Acid Sequence: LEU-ISO-PRO-PRO-PHE-ILE-LEU-LEU-SER-HIS-VAL-VAL-SER
	DNA Sequence: CTAATCCCCCCGTTTATCCTACTTTCCCATGTAGTAAGT
Lizard	Amino Acid Sequence: LEU-ISO-PRO-PRO-PHE-ILE-LEU-LEU-SER-ARG-LEU-LEU-ARG
	DNA Sequence: CTAATCCCCCCGTTTATCCTACTTTCCCGTCTACTTCGT
Sponge	Amino Acid Sequence: ISO-ISO-ASP-GLN-PHE-ILE-LEU-HIS-SER-ARG-LEU-LEU-ARG
	DNA Sequence: ATTATCGACCAGTTTATCCTACATTCCCGTCTACTTCGT

- 22. The more amino acids that an organism has in common, both type and order, indicates the closer the relationship. The same is true for nucleotides. Compare the biochemical data above. Which organism is most closely related to the lizard? Why?
- 23. Which organism is most closely related to the Dolphin? Why?
- 24. How do you think different amino acid sequences would effect organisms? Explain your answer.